

POWER TRANSFORMER **CHASSIS MOUNT: QUICK-CONNECT WORLD SERIES TM**

VPS24-1000

Electrical Specifications (@25C)

1. Maximum Power: 25VA

2. Primary - **Series:** 230VAC@50/60Hz; **Parallel:** 115VAC@50/60Hz 3. Secondary - Series1: 24V CT@ 1.0A; Parallel2: 12.0V @ 2.0A

4. Voltage Regulation: 25% TYP @ full load to no load

5. Temperature Rise: 40C TYP

6. Operating Temperature: -40°C to 70°C

7. Insulation Resistance: $100M\Omega$

8. Recommended Fuse3:

Series: Littelfuse p/n 313 1.25HXP, 1.25A 250V, slow blow, ¼ x 1 ¼ or, Cooper Bussmann p/n BKMDL-1 ¼, 1.25A 250V, ¼ x 1 ¼

Parallel: Littelfuse p/n 313 2.5HXP, 2.5A 250V, slow blow, ¼ x 1 ¼ or, Cooper Bussmann p/n BKMDL-2 ½, 2.5A 250V, ¼ x 1 ¼

Construction:

Dual bobbin construction with an insulated shroud, both made of a high temperature material that exceeds UL flammability requirements.

Safety:

These units are designed with 4000VAC isolation between the primary and secondary, and also, between each winding and the core.

Agency File:

UL: File E53148, UL 5085-1 and 2 (formerly UL 506), General Purpose.

File E65390, UL 5085-1 and 3 (formerly UL1585), Class 2/3

CSA: File LR 221330. C22.2 NO. 66, General Purpose.

TUV: File R72182067, EN 61558-1:2005+A1, EN61558-2-6:2009. Double Insulated. Non-inherently Short-Circuit-Proof.













A. Dimensions: Unit: In								nes
I	W	D	Α	В	С	Т	MW	ML
2 5/16	2-13/16	1-15/16	2	1_1/Ω	5/16	3/16	2-3/8	_

B. Mounting Hole Size: 3/16'

C. WT Lbs. : 1.25

D. Terminal Size: 0.187"x 0.020"

Connections4:

Input: Series – 6 and 1, Jumper 5 to 2

Parallel - 6 and 1, Jumper 6 to 2 and 5 to 1

Output: Series - 12 and 7, Jumper 11 to 8

Parallel - 12 and 7, Jumper 12 to 8 and 11 to 7

RoHS Compliance: As of manufacturing date February 2016, all standard products meet the requirements of 2015/863/EU, known as the RoHS 3 initiative.

* Upon printing, this document is considered "uncontrolled". Please contact Triad Magnetics' website for the most current version.

¹ Non-Inherently limited. Class 3.

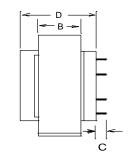
² Non-Inherently limited. Class 2 not wet, Class 3 wet.

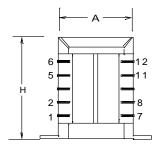
³ Fuse must be used on **secondary** as conditions of acceptability for UL Class2/3 operation.

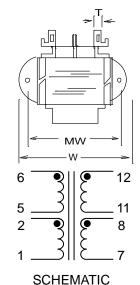
⁴ Primary and secondary windings are designed to be connected in series or parallel. Windings are not intended to be used independently.











Web: www.TriadMagnetics.com Phone 951-277-0757 Fax 951-277-2757

Publish Date: August 26, 2021