

# POWER TRANSFORMER PC MOUNT: SPLIT PACK

# F20-600

# **Description:**

The F20-600 is a single primary and dual secondary, split bobbin design which operates with an input of 115V. The output voltage will be either 20.0V with a center-tap under a 0.6A load with the secondaries wired in series, or 10V under a 1.2A load with the secondaries wired in parallel. The split bobbin design eliminates the need for costly electrostatic shielding.

# **Electrical Specifications (@25C)**

1. Maximum Power: 12.0VA

2. Primary: 115V

3. Secondary: Series: 20.0V CT@ 0.6A

Parallel: 10.0V @ 1.2A

4. Voltage Regulation: 25% TYP @ full load to no load

5. Temperature Rise: 25C TYP

6. Hipot tested 100% at 2500 VRMS

#### **Construction:**

Three flange bobbin construction with primaries and secondaries wound side by side for low capacitive coupling.

### Agency File:

UL: File E53148, UL 5085-2 (506), Class B General Purpose Transformer, cUL: File E53148, UL 5085-2 (506), Class B General Purpose Transformer, Canadian Use (CSA 22.2, No.66.2-06)

This model is also available in Class 2, UL 5085-3 (1585) version as F20-600-C2

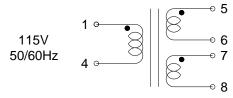


<b>Dimensions:</b> Units in i								ches
ш	۱۸/		۸	D	_	ח		

Η	W	L	Α	В	С	D	Е	F		
1.437	1.562	1.875	0.300	0.400	1.410	0.041	0.020	0.234		
MA 1 1 4 0 TO H										

Weight: 0.70 lbs

#### **Schematic:**

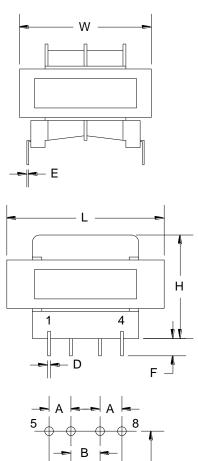


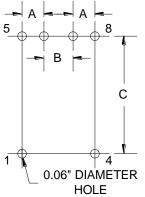
**RoHS Compliance:** As of manufacturing date February 2016, all standard products meet the requirements of 2015/863/EU, known as the RoHS 3 initiative.

As of April 7, 2008, UL standards 506 and 1585 will be migrated to UL 5085-2 and 5085-3, respectively.

\*Upon printing, this document is considered "uncontrolled". Please contact Triad Magnetics website for the most current version. For soldering and washing information please see http://www.triadmagnetics.com/faq.html







**Board Layout**