

POWER TRANSFORMER Chassis Mount: Multiple Secondary

F-195X

Electrical Specifications (@25C)

1. Maximum Power: 19.63 VA 2. Primary: 115V 50/60 Hz

3. Secondary 1: 32.0VCT @ 0.250 Amps* Secondary 2: 15.5VCT @ 0.750 Amps*

4. Voltage Regulation: 5 % TYP @ full load to no load 5. Temperature Rise: 35C TYP (45C MAX allowed)

Description:

The F-195X is part of a series which has a long history of reliable service in the field, made from a proven design and constructed with UL recognized materials.

Construction:

Wound on a single channel nylon bobbin. Materials are UL recognized, Class B (130° C) rated.

Safety:

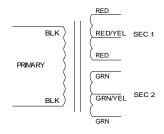
These products are 100% hipot tested with an insulation of 1500V between primary and secondary windings as well as between the primary / secondary windings and the core.

Dimensions: Units: In inches

А	В	С	D
2.250	3.750	1.875	3.125

Weight: 1.30 lbs

Schematic:



Connections:

Transformer is provided with 8" (203mm) long, 0.25" (6mm) stripped and tinned, stranded 22 AWG, UL1015 lead wire.

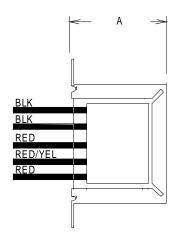
RoHS Compliance: As of manufacturing date February 2016, all standard products meet the requirements of 2015/863/EU, known as the RoHS 3 initiative.

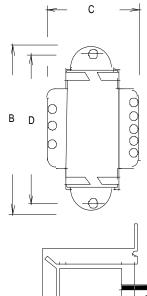
* Upon printing, this document is considered "uncontrolled". Please contact Triad Magnetics' website for the most current version.

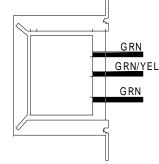
Web: www.TriadMagnetics.com Phone 951-277-0757 Fax 951-277-2757

460 Harley Knox Blvd. Perris. California 92571









Publish Date: April 28, 2023