

### **Switch Mode Power Supplies Single Output AC/DC Power Supply with PFC**

## ABU125-560

#### **Description:**

The ABU125-560 is a single output power supply. This power supply is designed for a wide variety applications where high reliability is desired, including applications for the industrial and telecommunications markets. Excellent performance specifications are provided, together with compliance to European EMC (EN55022, Class B and EN61000-3-2), and Low Voltage directive.

#### Specifications (@25C)

#### **Input Characteristics:**

Input Voltage: 90-264VAC, 127-373VDC

Input Frequency Range:

Input Current: 1.6A @ 115VAC, 0.8A @ 230VAC typ. 30A@115VAC, 60A@230VAC at cold start >0.95/230VAC, >0.98/115VAC at full load Max Inrush Current: Power Factor:

Leakage Current: <2.4mA/240Vac

#### **Output Characteristics:**

Output Voltage: 56VDC±2.0%Vdc

**Output Current (Convection):** 0-1.6A

90W **Output Power (Convection):** 

Adjustable Output Range: 53.2 - 58.8V. Output voltage can be adjusted at VR51

Ripple & Noise1: 240mVp-p Load Regulation: ±1.0% Line Regulation: ±0.5% Efficiency: 88.0%

Start-up Time: 1500ms/230VAC, 3000ms/115VAC, full load 30ms/230VAC, 30ms/115VAC, full load 14ms/230VAC, 14ms/115VAC, full load Rise-up Time: Hold-up Time:

**Over Current Protection:** 2.45 - 3.35A. Hiccup mode. Resets automatically once the fault condition is

removed

64 - 75VDC **Over Voltage Protection:** 

#### **General Specifications:**

Dimension (LxWxH): 127(5.0) x 76.2(3.0) x 27.0(1.05) mm (in)

Weight:

Cooling: Natural Convection or FAN at 15CFM

I/P-O/P, I/P-FG, O/P-FG: 500VDC/100M Ohms **Isolation Resistance:** Dielectric Strength: I/P-O/P:3KVAC; I/P-FG:1.5KVAC; O/P-FG:0.5KVAC

Warrantv: 3 years

MTBF: >200K hrs. per MIL-HDBK-217F (25°C)

#### **Environmental Specifications:**

Operating Temperature: -40° to 70°C (Refer to output load derating curve)

**Operating Humidity:** 20 to 90% RH, non-condensing -40 to 85°C

Storage Temperature:

Storage Humidity: 10 to 95% RH, non-condensing

Temperature Drift: <0.04%/°C (0-50°C)

Vibration: 10-500Hz, 2G 10min/cycle, period of 60min, each X, Y & Z axis

#### EMC & Safety Specifications<sup>2,3</sup>:

**EMI Emissions:** Compliance to EN55022, CISPR22 Class B (Conducted & Radiated)

**Harmonic Current:** Compliance to EN61000-3-2, 3

**EMS Immunity:** Compliance to EN61000-4-2, 3-6, 8 & 11; EN55024 heavy, light

industry level, criteria A

Safety Approval: UL 60950-1, (insulation class -1)





Publish Date: September 20, 2021

Ripple and noise are measured at 20MHz of bandwidth by using a 12" twisted-pair wire termination with a 0.1uF & 47uF parallel capacitors.

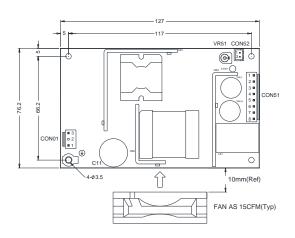
<sup>&</sup>lt;sup>2</sup> The power supply is considered a component which will be installed into a final equipment. The final equipment must be re-confirmed that it still meets EMC directives.

<sup>&</sup>lt;sup>3</sup> EMC and Safety Agency certs pending.



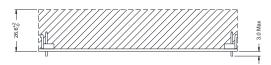
# Switch Mode Power Supplies Single Output AC/DC Power Supply with PFC

#### **Outline Dimensions (mm):**



#### NOTE:

1. All I/O connection shall follow specified Model Label.



#### **Connections:**

AC Input Connector (CON1)

JST B3P-VH of equivalent	
	Assignment
P1	AC/N
P	(N.C.)
P3	AC/I

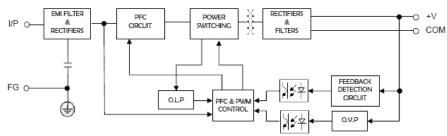
# DC Output Connector (CON51) JST B8P-VH or equivalent Assignment P1~P4 COM

DC Output Connector (ON52-Optional) JST B2B-XH

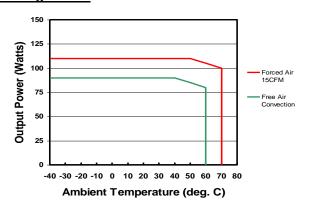
	Assignment
P1	Vs+
P2	Vs-

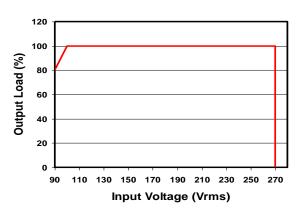
PWM Fosc=66KHz

#### **Block Diagram:**



#### **Derating Curve:**





RoHS Compliance: As of manufacturing date February 2016, all standard products meet the requirements of 2015/863/EU, known as the RoHS 3 initiative.

Web: www.TriadMagnetics.com Phone 951-277-0757 Fax 951-277-2757

460 Harley Knox Blvd. Perris, California 92571

Publish Date: September 20, 2021

<sup>\*</sup> Upon printing, this document is considered "uncontrolled". Please contact Triad Magnetics' website for the most current version.